
# CAYEMAN



# INSTRUCTION MANUAL





Nintendo of America Inc. P.O.Box 957, Redmond, WA 98052 U.S.A.

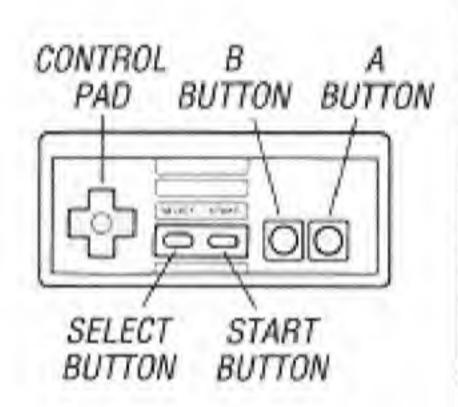


In the dawn of time, primitive cavemen roamed the earth along with some pretty gnarly creatures. Not that cavemen weren't pretty gnarly themselves. They weren't real smart – they were actually pretty stupid. They had no sense of fashion, mostly because there were no malls to shop at. And they looked like a cross between a gorilla and the ugliest person you know.

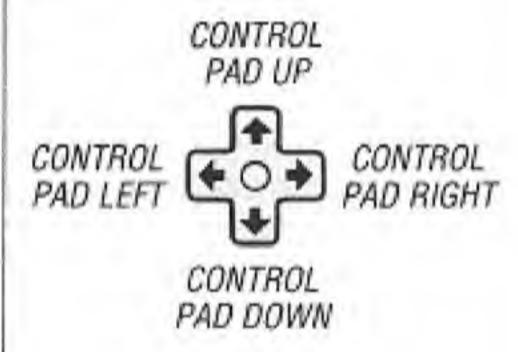
For them, survival was a full-time job. But as always, there were some party animals in the bunch. It was a rebel mob of cavemen that decided to turn the dangers of everyday life into a competition to find the best athletes of the tribe.

They called it Caveman Games. Six top cave-athletes competing in six gruelling events. It's party-time in Caveland – and you're invited.

# CONTROLLER OPERATION



This manual refers to the following directions:



Gameplay instructions for each of the six different events in Caveman Games are detailed in "The Events" section of this manual. To work your way through the rest of the game:

CONTROL PAD: Allows you to choose on-screen options.

A BUTTON: Selects the options you choose.

B BUTTON: Used only as detailed in "The Events."

START BUTTON: Will pause the game during any event. Press it again to pick up the action where you paused it.

SELECT BUTTON: When the game is paused, you may hit the SELECT BUTTON to restart the event.

### LET THE GAMES BEGIN

Like most pre-historic cave-dwellers, you're probably pretty anxious to get right into the games. After all, you never know when the next ice-age will hit. So here's the info you need to take on the cave-dudes of Caveman Games:

- Press START BUTTON.
- Choose the number of players. You can choose between one and six players – CONTROL PAD UP for two, three, four, five, or six players: CONTROL PAD DOWN for one player – then press A BUTTON.
- At the Caveman Selection screen, use the CONTROL PAD to highlight the caveman you want to be (cavewoman in the case of Crudla the Cruel, the first cave-babe to ever promote co-ed sports) and press A BUTTON. After you check out the Caveman's biography and what events he's good at, you have a choice of accepting him or going back to the Caveman Selection screen – use CONTROL PAD UP or DOWN to highlight this choice, then press A BUTTON to go back or to move on to the Game Options Menu. An overview of each of the six pre-historic competitors is listed in the "Those Crazy Cave-dudes" section of this manual.

### **GAME OPTIONS**

Use the CONTROL PAD UP or DOWN to make your choice at the Game Options Menu, then press A BUTTON to select from these options:

PRACTICE: Allows you to practice any one of the six events as many times as you want. Use CONTROL PAD UP and DOWN then A BUTTON to pick the one you want to try from the Event Selection Menu. When you finish the event, you'll be asked if you want to restart that event for more practice. CONTROL PAD UP or DOWN will let you choose "Yes" (to practice it again) or "No" (to return to the Event Selection Menu).

START THE CAVEMAN GAMES: You will enter the real competition against your fellow cave-foes. Here you'll get a shot at all six events in a row – accumulating points for your performance in each, as you work your way to the title of King Cro-Magnon.

CAVES OF FAME: Lets you take a look at the Caveman Games Cave of Fame – home of the all-time records held in each event. You'll know you've made it as a study cave-dude when your own records have taken over the Cave walls. (High scores will only save during game play.)

RESTART: Takes you back to the Opening Screen if you want to change any of the selections you've made up to this point.

## THOSE CRAZY CAVE-DUDES

Each of the six cavemen has his or her own special talents. Except for Gronk and Vincent, all the others specialize in two of the six events. Gronk is a study athlete who is great at all six events and is a good choice for most first-time players. Vincent, on the other hand, is only in the Caveman Games to try and impress Crudla – in reality he's always been the worst athlete on his rock. Choosing Vincent adds an even greater challenge to experienced players.

These are the other competitors' strengths:

Crudla: Saber Race and Dino Vault.

Glunk: Saber Race and Clubbing.

Thag: Mate Toss and Fire Making.

Ugha: Dino Race and Fire Making.



# THE EVENTS MATE TOSS

Crudia Says:

"Men think they so cool. I like grab 'em by feet and spin, spin, spin. Then let go. Much fun watch them fly like little tweety birds. Make world-record take teamwork. Thrower need good balance and strength. Throwee need big cushion."

Once your cave-dude takes his position in the toss circle, begin pressing the CONTROL PAD arrows in a counter-clockwise direction to spin your mate (first UP, then LEFT, DOWN, RIGHT, UP, etc.). Begin making slow circles with the CONTROL PAD — keeping in time with the speed of your mate on the screen. Gradually speed up the circular motion as the caveman picks up momentum. If you get out of synch, you'll hear a series of beeps to let you know to adjust your speed. Build your spin as fast as it will go then press and hold A BUTTON to set up the throwing angle — ideally 45 degrees, which you can judge by the gauge at the lower-right corner of the screen. Once you reach the throwing angle you desire, release A BUTTON to let your mate fly. If you take too long to throw your mate, the spinning

competitor will get tired and dizzy — just take a look at the anguish in his face, after all we're talkin' about a heavy mate — hurting the distance on your toss.

#### FIRE MAKING

Thag Says:

"Rub sticks make spark-spark. Huff 'n puff make good campfire. After win gold medal sing song and cook marshmallows. Me always burn hand holding marshmallow in fire."

Press A BUTTON quickly and repeatedly to rub your sticks together. The faster you rub, the faster the bar at the bottom of the screen will reach the red zone, at which point you'll begin throwing sparks onto the kindling. As sparks reach the kindling, press CONTROL PAD DOWN a few quick times to puff on the sparks and help them catch fire. You may need to alternate between stick-rubs and short quick puffs to get the kindling smoking. Once you see smoke, press CONTROL PAD UP to inhale and then DOWN to blow on the fire. UP and DOWN in a steady manner will ignite the fire. If you inhale or exhale too fast, you'll hyper-ventilate and become temporarily immobilized (indicated by stars over your head).

You should also know that most caveman are poor losers and don't really follow the rules — mostly because they're not smart enough to remember them. So if you want to slow down your competitor during this event, whack him or her over the head with your stick by pressing B BUTTON — but remember, they can hit you too. To duck, press CONTROL PAD DOWN.

### **DINO RACE**

Ugha Says:

"Me best Dino jockey. Me let Dino know who boss. Before race tell Dino he no win, me make good dino-steaks for dinner. He always run good. Also whack Dino on head sometimes. Do too much. Dino gets headache. Need BIG aspirin."

After the "Go" signal (or rather the "Ugh" signal), quickly and repeatedly press A BUTTON to get your dino moving. Keep tapping A BUTTON to get him going as fast as possible. As you approach obstacles, press B BUTTON to jump (you'll need to press it early). If he refuses to jump, you may not have built up enough speed. Press CONTROL PAD LEFT to back up and try again. You may also smash your Dino on the head with your stick by pressing CONTROL PAD RIGHT. By hitting it over the head, your

Dino will go into "Turbo" mode and will clear hurdles on its own. But the more often you hit the Dino over the head, the more likely it is to get confused and begin running the wrong way for a moment.

### SABER RACE

Glunk Says:

"Race not easy. Look front, see cactus and puddles. Look back, see hungry sabertooth chase you. Run faster. Other competitor good blocker against tiger — I throw him to tiger whenever I can. Better him cat food than me kitty litter."

At the "Ugh" signal, begin rapidly, pressing A BUTTON quickly and repeatedly to make the caveman run. If you stop, the caveman will stop and may end up as the kitty's tender-vittles snack. To jump over obstacles, press B BUTTON as you approach a cactus or puddle – you must be moving in order to jump. If you catch your opponent, press CONTROL PAD in any direction to throw him backward – between you and the oncoming tiger express.

### CLUBBING

Gronk Says:

"Rockyville Slugger best brand club. Caveman skull may litting harder than club. Makes more fun trying to crack it — skull not club. Clubbing event also need strategy. Me trick competitor. Tell him look away... then BASH!"

During "Intimidation Phase" move the CONTROL PAD quickly in all directions to get your caveman to flail about the screen wildly. The more radical your "Intimidation Dance," the better your chances are of winning the match.

During "Clubbing Phase" move your caveman left and right by pressing CONTROL PAD LEFT and RIGHT. Additional moves are:

- CONTROL PAD DOWN: Duck.
- CONTROL PAD DOWN and A BUTTON: Knee Smash.
- CONTROL PAD UP and A BUTTON: Overhead Smash.
- A BUTTON (Tap): Face Smash.

 A BUTTON (Hold Down): Point in the other direction to decoy your opponent and have him momentarily look away while you clobber the poor Neanderthal bone-head.

### DINO VAULT

Vincent Says:

"Only do competition so bully Gronk no call me cave-girl no more. Also want Crudla watch me in vault event — she one cave-babe! Maybe she like me when jump over big dino. Me no make it, get eaten by dino and be late for date with Crudla. Hope me make it — no like Crudla when she mad."

Press CONTROL PAD UP and DOWN to adjust the Dino's height. After selecting the height, press A BUTTON to begin running across the screen. Press A BUTTON quickly and repeatedly to increase the caveman's momentum and build speed. The power meter will gauge your speed — top speed is needed for world-class vaults. As you approach the ravine, press and hold B BUTTON to plant your pole. When the pole flexes to its fullest arc, release B BUTTON to send the caveman on his way — hopefully over the ravine and out of Rex's deadly "Snack Zone."